

IT COMMITTEE ANNUAL REPORT

FEBRUARY 2018

Advancing CSPA mission and objects through technology...

FELLOW PARTICIPANTS

Fellow Participants

INTRODUCTION

Another year has passed and we've continued the theme of steadying the CSPA technology assets. Overall everything is in good order, but we have some ongoing and longer need projects – we will break these down in greater detail within this report.

I would like to thank both Paul Gamble and Charlene Kerr for assisting in some of our technological needs over this past year. I look forward to continuing to work with them on our initiatives, utilizing their skills for the benefit of the CSPA.

The primary focus of the IT Committee is to support the technical assets and resources of the CSPA and to advise the BoD and committees when required. We are always looking for ways to improve efficiency, functionality and the overall experience of our participants. With that said, if you have any suggestions on how we can better serve our participants, committees or organization as a whole, we would love to hear from you! At the end of the day, the CSPA is here to represent our participants and athletes, and if we can improve your experience through technology, we have accomplished our goal!

LOOKING BACK, MOVING FORWARD!

Looking Back, Moving Forward!

PREVIOUS ACCOMPLISHMENTS

Looking back over the past year, the IT Committee has completed a variety of initiatives to advance the CSPA's goals and values as well as supporting the organization's core systems. After reviewing last year's IT AGM report, I would like to update and highlight some of the accomplishments thus far:

- After extensive review of our current FileMaker association database, it has become increasingly clear that we will need to replace the current instance of our database with another option. We've engaged with a number of solutions providers and although we are still currently reviewing our options, it has become clear that we have three general paths forward:
 - o Attempt to cleanup and upgrade our existing FileMaker database.
 - Redevelop our database in FileMaker.
 - o Redevelop our database in a new SaaS (software as a service) platform.
- The IT Committee continues to act as a bridge between the National Office, committee members and
 our public website resources. When required, we post information updates to our Content
 Management System (Drupal) on behalf of other stakeholders or when appropriate delegate direct
 access. Backend maintenance is conducted on our CMS as well as other resources, such as the Moodle
 online training platform.
- We have been actively reviewing the existing internal technical documentation and have been completing updates both to our records and accounts when appropriate.
- The CSPA's InTime Judging Platform got around in 2017. Skyventure in Montreal requested the InTime platform for a national team selection even earlier in the year this condensed meet went off well and we once again had the opportunity to tune in our processes and hardware. This past summer the CSPA Nationals were hosted by Parachutisme Nouvel Air (Farnham QC) and the InTime system was used extensively, recording scores in all disciplines. We also produced full VidCaps of video judged events and these are available on the CSPA website. Finally, Skyventure Montreal hosted the FAI World Indoor Skydiving Championships and requested the InTime system for use as their scoring platform. This was the most advanced utilization of our InTime platform. We were provided an unlimited license for the software, which allowed us to run two simultaneous FS / VFS panels all while artistic and dynamic scores were being fed into the system. VidCaps were once again produced of the meet, which were uploaded to the FAI / IPC results website. Overall I believe our capacity to efficiently utilize the platform is constantly evolving.
- Detailed statistics of our web page traffic for year ending 2017 is provided at the end of this report for your review.

LOOKING BACK, MOVING FORWARD!

GOALS AND INITATIVES FOR 2018

As we move forward to 2018, there are a number of initiatives that we will be undertaking. Obviously technology seems to change and advance quite rapidly and I fully expect our list to grow as the year progresses:

- We will continue to support the technological aspects of the National Office to ensure they are able to provide efficient services to members and participants.
- We will continue to evaluate and improve our internal SharePoint site, adding functionality when appropriate. All CSPA officers are now on Office 365 which should further facilitate the further use of this platform.
- The CSPA public website will continue to be reviewed to ensure it contains current and relevant data.
 Our public facing websites and applications are currently hosted on a dedicated virtual server, we will need to look at upgrading the core OS of this server in the next year. We are currently investigating the best path forward and will work with the National Office to minimize downtime / disruption during the process.
- We hope to move forward on an option to replace our current FileMaker database, either with a
 complete redeployment of the platform or development of a SaaS system. We are in the final stages of
 evaluating replacement options and hope to work with the National Office and BoD to determine the
 best path forward. Implementation of either option will take a number of months to a year to ensure
 all historical data is imported and functionality is tested.
- We have a new laptop to load the InTime Controller, InTime Server and Microsoft SQL onto. The hope
 is to use this workstation for shipping to smaller competitions, Judges Conferences and as a second
 panel for larger meets. This will be prepared for the 2018 Judges Conference in Vancouver going
 forward it will be included in the InTime inventory.
- The InTime platform has been requested for use at the 2018 Canadian Indoor Skydiving Nationals at the new iFLY wind tunnel in Whitby, ON (April 2018).

IN SUMMARY

In Summary

Despite some ongoing and longer term items that are currently being addressed, I believe that the overall state of the CSPA's information technology infrastructure is in good order. As always there is room for improvement and I look to you to advise how we can make your CSPA a greater asset! Thank you for taking the time to review this report. Should you have any questions, comments or concerns, please feel free to reach out! I look forward to working with you in the future...

Brian Cole

Information Technology Committee | Comité de technologies de l'information

Canadian Sport Parachuting Association | Association Canadienne de Parachutisme Sportif

it@cspa.ca | ti@acps.ca

Contact Information

4 Ca

Canadian Sport Parachuting Association | Association Canadienne de Parachutisme Sportif 204-1468 Laurier Street, Rockland, ON K4K 1C7

Tel (613) 419-0908

Fax (613) 916-6008

www.cspa.ca | www.acps.ca







Last Update: 13 Feb 2018 - 18:12

Reported period: - Year - ▼ 2017 ▼ OK

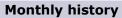


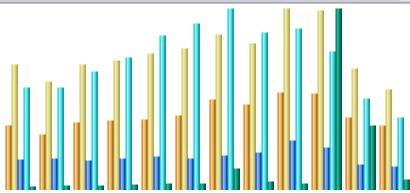
Reported period Year 2017

First visit 01 Jan 2017 - 00:03 Last visit 31 Dec 2017 - 23:59

Last visit	31 Dec 2017 - 23:59				
	Unique visitors	Number of visits	Pages	Hits	Bandwidth
Viewed traffic *	<= 76,828 Exact value not available in 'Year' view 140,662 (1.83 visits/visitor)		468,684 (3.33 Pages/Visit)	1,899,725 (13.5 Hits/Visit)	1818.14 GB (13553.5 KB/Visit)
Not viewed traffic *			1,260,744	1,694,248	102.75 GB

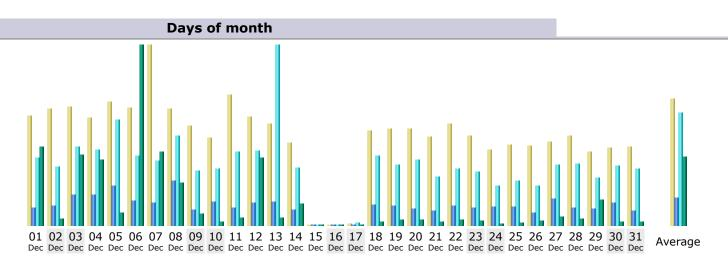
^{*} Not viewed traffic includes traffic generated by robots, worms, or replies with special HTTP status codes.





Month	Unique visitors	Number of visits	Pages	Hits	Bandwidth
Jan 2017	5,441	10,690	35,646	123,045	16.90 GB
Feb 2017	4,691	9,255	36,992	123,406	20.13 GB
Mar 2017	5,676	10,646	34,000	142,241	18.28 GB
Apr 2017	5,903	10,994	36,376	159,457	24.45 GB
May 2017	5,923	11,593	39,594	185,626	31.19 GB
Jun 2017	6,280	12,043	36,494	200,320	31.96 GB
Jul 2017	7,675	13,272	40,027	218,212	120.61 GB

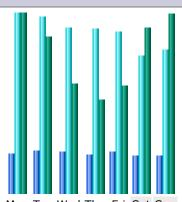
Aug 2017	7,209	12,476	44,004	189,255	41.89 GB
Aug 2017	7,209	12,470	44,004	109,233	41.69 GD
Sep 2017	8,274	15,440	58,283	194,668	33.49 GB
Oct 2017	8,205	15,337	50,263	166,697	1056.21 GB
Nov 2017	6,119	10,379	29,176	110,295	369.81 GB
Dec 2017	5,432	8,537	27,829	86,503	53.23 GB
Total	76,828	140,662	468,684	1,899,725	1818.14 GB



Day	Number of visits	Pages	Hits	Bandwidth
01 Dec 2017	332	828	3,108	5.71 GB
02 Dec 2017	354	909	2,716	512.22 MB
03 Dec 2017	361	1,398	3,623	5.13 GB
04 Dec 2017	327	1,421	3,478	4.74 GB
05 Dec 2017	375	1,829	4,885	905.69 MB
06 Dec 2017	359	1,120	3,225	13.03 GB
07 Dec 2017	548	1,045	2,984	5.33 GB
08 Dec 2017	355	2,076	4,152	3.10 GB
09 Dec 2017	303	730	2,534	833.84 MB
10 Dec 2017	266	1,070	2,592	293.69 MB
11 Dec 2017	396	805	3,407	548.52 MB
12 Dec 2017	329	1,018	3,419	4.92 GB
13 Dec 2017	309	1,079	8,311	520.90 MB
14 Dec 2017	250	698	2,654	1.58 GB
15 Dec 2017	0	0	0	0
16 Dec 2017	0	0	0	0
17 Dec 2017	5	9	134	8.38 MB
18 Dec 2017	287	963	3,231	265.51 MB

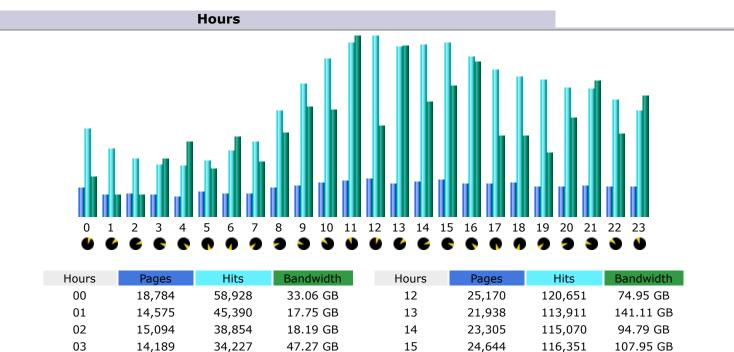
19 Dec 2017	294	922	2,801	399.10 MB
20 Dec 2017	294	747	3,022	381.01 MB
21 Dec 2017	269	683	2,236	289.64 MB
22 Dec 2017	310	881	2,609	403.58 MB
23 Dec 2017	271	808	2,491	328.78 MB
24 Dec 2017	229	861	1,837	130.38 MB
25 Dec 2017	246	836	2,049	180.10 MB
26 Dec 2017	243	595	1,831	356.18 MB
27 Dec 2017	255	1,222	2,788	639.78 MB
28 Dec 2017	271	802	2,846	462.17 MB
29 Dec 2017	223	752	2,189	1.87 GB
30 Dec 2017	237	1,049	2,749	275.30 MB
31 Dec 2017	239	673	2,602	277.73 MB
Average	385	1,284	5,204	4.98 GB
Total	8,537	27,829	86,503	53.23 GB

Days of week



Mon Tue Wed Thu Fri Sat Sun

Day	Pages	Hits	Bandwidth
Mon	1,281	5,808	6.33 GB
Tue	1,372	5,690	5.49 GB
Wed	1,328	5,329	3.85 GB
Thu	1,244	5,324	3.28 GB
Fri	1,328	5,221	3.78 GB
Sat	1,212	4,424	5.82 GB
Sun	1,222	4,643	6.29 GB



00	18,784	58,928	33.06 GB	12	25,170	120,651	74.95 GB
01	14,575	45,390	17.75 GB	13	21,938	113,911	141.11 GB
02	15,094	38,854	18.19 GB	14	23,305	115,070	94.79 GB
03	14,189	34,227	47.27 GB	15	24,644	116,351	107.95 GB
04	13,285	33,696	61.57 GB	16	21,735	106,788	127.40 GB
05	16,709	37,196	39.57 GB	17	21,520	98,508	66.25 GB
06	15,210	43,703	65.64 GB	18	22,555	93,267	66.69 GB
07	15,256	50,060	45.35 GB	19	19,994	91,245	52.27 GB
08	18,933	70,581	69.07 GB	20	19,651	86,424	81.44 GB
09	20,192	88,709	90.85 GB	21	20,409	85,753	111.65 GB
10	22,208	105,343	88.05 GB	22	19,919	78,075	68.39 GB
11	23,704	116,243	148.87 GB	23	19,705	70,752	100.02 GB

Locales (Top 25) - Full list					
	Pages	Hits	Bandwidth		
ca	143,926	1,221,709	538.00 GB		
us	115,198	301,693	255.00 GB		
ru	37,412	53,171	26.76 GB		
ro	22,507	23,672	758.55 MB		
nl	14,519	18,257	7.72 GB		
fr	14,445	32,860	72.90 GB		
cn	10,679	40,600	77.12 GB		
ua	10,000	11,832	335.18 MB		
br	7,905	10,234	6.97 GB		
	ca us ru ro nl fr cn ua	Pages ca 143,926 us 115,198 ru 37,412 ro 22,507 nl 14,519 fr 14,445 cn 10,679 ua 10,000	Pages Hits ca 143,926 1,221,709 us 115,198 301,693 ru 37,412 53,171 ro 22,507 23,672 nl 14,519 18,257 fr 14,445 32,860 cn 10,679 40,600 ua 10,000 11,832		

Poland	pl	7,640	9,741	45.23 GB
Germany	de	7,179	13,174	8.16 GB
Great Britain	gb	5,689	18,092	34.87 GB
India	in	5,387	11,093	923.00 MB
Chile	cl	4,151	4,677	143.20 MB
Czech Republic	CZ	3,608	6,452	31.09 GB
Italy	it	3,278	4,892	1.04 GB
Spain	es	3,174	5,707	24.28 GB
Seychelles	sc	2,630	2,638	74.33 MB
Pakistan	pk	2,284	2,887	146.36 MB
Virgin Islands (British)	vg	2,075	2,122	59.89 MB
South Korea	kr	2,048	4,095	209.49 MB
Indonesia	id	1,944	2,926	2.39 GB
Philippines	ph	1,865	3,788	164.76 MB
Sweden	se	1,819	3,514	24.73 GB
European country	eu	1,731	1,917	92.89 MB
Others		35591	87982	659.05 GB

Hosts (Top 25) - Full list - Last visit - Unresolved	IP Address			
Hosts: 83378	Pages	Hits	Bandwidth	Last visit
94.102.53.123	5,616	5,616	49.99 MB	06 Sep 2017 - 23:55
69.70.17.194	5,325	18,464	1.26 GB	22 Dec 2017 - 07:36
100.35.47.77	4,403	4,529	189.49 MB	11 Oct 2017 - 13:13
66.103.57.245	4,038	8,160	419.51 MB	27 Dec 2017 - 22:32
209.90.225.250	2,980	2,980	80.20 MB	05 Dec 2017 - 17:54
94.233.43.226	2,741	2,741	94.22 MB	04 Aug 2017 - 06:02
31.148.220.85	2,717	4,451	210.73 MB	27 Oct 2017 - 18:48
72.79.54.220	2,704	2,843	104.26 MB	10 Jun 2017 - 13:45
50.243.45.41	2,395	2,476	69.02 MB	25 Feb 2017 - 00:15
72.79.57.172	1,965	2,048	78.68 MB	16 Feb 2017 - 09:01
108.170.175.49	1,775	5,612	79.90 GB	27 Dec 2017 - 17:43
109.102.111.84	1,771	1,807	49.21 MB	01 Nov 2017 - 07:34
204.237.80.127	1,693	2,162	32.27 MB	09 Feb 2017 - 11:26
198.50.134.64	1,688	1,688	44.65 MB	05 Apr 2017 - 07:03
62.210.152.119	1,582	1,582	14.08 MB	12 Nov 2017 - 11:51
64.140.169.42	1,484	1,706	745.94 MB	19 Sep 2017 - 08:54
23.237.4.26	1,445	2,807	920.04 MB	07 Oct 2017 - 17:26
66.158.144.230	1,437	10,532	86.33 GB	30 Dec 2017 - 15:57
109.102.111.87	1,265	1,307	36.61 MB	28 Dec 2017 - 06:41
193.124.131.168	1,255	1,255	0	31 Dec 2017 - 18:44

195.133.147.6	1,241	1,241	0	31 Dec 2017 - 18:50
195.22.126.190	1,184	1,184	21.48 MB	23 Aug 2017 - 07:16
176.108.188.1	1,162	1,162	10.36 MB	03 Dec 2017 - 09:12
178.159.43.212	1,156	1,156	0	31 Dec 2017 - 18:38
193.70.15.60	1,128	1,346	86.42 MB	16 May 2017 - 22:25
Others	412,534	1,808,870	1647.48 GB	

Authenticated users (Top 10) - Full list - Last visit				
Authenticated users: 0	Pages	Hits	Bandwidth	Last visit
Other logins (and/or anonymous users)	468,684	1,899,725	1818.14 GB	

Robots/Spiders visitors (Top 25) - Full list - Last visit			
21 different robots*	Hits	Bandwidth	Last visit
Unknown robot (identified by 'bot' followed by a space or one of the following characters _+:,.;/\-)	660,502+52173	50.32 GB	31 Dec 2017 - 23:58
Unknown robot (identified by 'robot')	100,371+7629	4.46 GB	31 Dec 2017 - 23:55
Googlebot	67,694+886	8.90 GB	31 Dec 2017 - 23:52
Unknown robot (identified by 'spider')	55,452+1523	12.47 GB	31 Dec 2017 - 22:20
Unknown robot (identified by 'crawl')	28,430+871	1.25 GB	31 Dec 2017 - 21:26
Yahoo Slurp	21,281+1308	2.85 GB	31 Dec 2017 - 23:19
Bing Preview bot	12,390	4.61 GB	31 Dec 2017 - 22:10
Unknown robot (identified by empty user agent string)	9,128+182	2.58 GB	30 Dec 2017 - 23:29
A PHP script	8,806	4.94 GB	31 Dec 2017 - 19:55
Unknown robot (identified by 'bot' preceded by a space or one of the following characters _+:,.;/\-)	4,628+354	3.72 GB	31 Dec 2017 - 12:22
Unknown robot (identified by hit on 'robots.txt')	0+4772	6.72 MB	31 Dec 2017 - 11:51
Google Web Preview	2,999	490.67 MB	31 Dec 2017 - 20:37
Googlebot-Image	2,923	320.84 MB	31 Dec 2017 - 14:16
Alexa (IA Archiver)	1,006+293	31.14 MB	30 Dec 2017 - 01:59
MSNBot-media	1,073+1	185.20 MB	15 May 2017 - 03:26
Unknown robot (identified by 'checker')	734+222	22.16 MB	30 Dec 2017 - 20:16
Common *nix tool for automating web document retireval. Most likely a bot.	141	6.33 MB	31 Dec 2017 - 06:33
Unknown robot (identified by 'scanner')	48+34	5.11 MB	28 Mar 2017 - 12:05
Netcraft	59	1.62 MB	09 Dec 2017 - 13:43
Ruby script	29	1019.53 KB	31 Aug 2017 - 16:39
Unknown robot (identified by 'discovery')	9	93.14 KB	01 Dec 2017 - 22:54

^{*} Robots shown here gave hits or traffic "not viewed" by visitors, so they are not included in other charts. Numbers after + are successful hits on "robots.txt" files.

Visits duration		
Number of visits: 140,662 - Average: 182 s	Number of visits	Percent

0s-30s	111,218	79 %
30s-2mn	9,481	6.7 %
2mn-5mn	5,850	4.1 %
5mn-15mn	5,907	4.1 %
15mn-30mn	3,411	2.4 %
30mn-1h	3,753	2.6 %
1h+	1,042	0.7 %

		File type				
		File type	Hits	Percent	Bandwidth	Percent
(5)	js	JavaScript file	612,279	32.2 %	16.00 GB	1.2 %
(2)	Unknown		371,192	19.5 %	9.72 GB	0.7 %
	png	Image	300,770	15.8 %	20.19 GB	1.6 %
10	css	Cascading Style Sheet file	239,849	12.6 %	859.22 MB	0 %
	jpg	Image	187,996	9.8 %	51.59 GB	4.1 %
©	php	Dynamic PHP Script file	60,981	3.2 %	1.39 GB	0.1 %
	gif	Image	41,987	2.2 %	687.01 MB	0 %
٨	pdf	Adobe Acrobat file	35,811	1.8 %	145.71 GB	11.6 %
	html	HTML or XML static page	31,947	1.6 %	1.00 GB	0 %
	mp4	Video file	7,539	0.3 %	858.04 GB	68.3 %
	xml	HTML or XML static page	3,983	0.2 %	459.08 MB	0 %
10	xsl	Extensible Stylesheet Language file	2,204	0.1 %	26.94 MB	0 %
	svg	Image	1,611	0 %	770.13 KB	0 %
8	swf		508	0 %	4.25 MB	0 %
	docx	Document	317	0 %	11.89 MB	0 %
4	mp3	Audio file	282	0 %	19.78 MB	0 %
	txt	Text file	242	0 %	18.20 MB	0 %
	doc	Document	61	0 %	2.83 MB	0 %
	cgi	Dynamic Html page or Script file	37	0 %	157.40 KB	0 %
	wmv	Video file	35	0 %	1.03 GB	0 %
	jpeg	Image	32	0 %	12.10 MB	0 %
	htm	HTML or XML static page	12	0 %	114.67 KB	0 %
	zip	Archive	11	0 %	35.26 GB	2.8 %
-	pages		9	0 %	4.88 MB	0 %
<u> </u>	avi	Video file	8	0 %	103.61 MB	0 %
-	3		6	0 %	138.54 KB	0 %

	mov	Video file	4	0 %	42.78 MB	0 %
-	ppsx		4	0 %	1.19 MB	0 %
-	mkv		3	0 %	11.60 GB	0.9 %
	tar	Archive	3	0 %	101.84 GB	8.1 %
(0)	exe	Binary runtime	1	0 %	55.73 MB	0 %
-	m		1	0 %	29.47 KB	0 %

Downloads (Top 10) - Full list				
Downloads: 2019	Hits	206 Hits	Bandwidth	Average size
/sites/default/files/PIM2A_0.pdf	3,649	1,414	8.90 GB	1.80 MB
/sites/default/files/PIM%202B%20May%202016.pdf	3,289	68,526	84.51 GB	1.21 MB
/sites/default/files/PIM2A-fr_0.pdf	1,833	611	4.76 GB	1.99 MB
/sites/default/files/PIM2B-fr_1.pdf	897	41,616	29.43 GB	725.76 KB
/sites/default/files/PIM2C_0.pdf	864	2,809	2.27 GB	646.99 KB
/sites/default/files/CanPara%20subscription.pdf	837	18	100.62 MB	120.50 KB
/sites/default/files/C1%20ReferenceManual2009.pdf	729	20	793.53 MB	1.06 MB
/sites/default/files/PIM2C-fr_1.pdf	723	3,724	1.12 GB	263.12 KB
/sites/default/files/skills%20grid%20en.pdf	684	139	273.74 MB	340.60 KB
/wisc2017/InTimeScoringFSResults.xsl	683	9	5.99 MB	8.87 KB

Pages-URL (Top 2	5) - Full li	st - Entry -	Exit	
6,616 different pages-url	Viewed	Average size	Entry	Exit
/en	86,796	28.27 KB	67,160	55,081
/training/	27,211	37.10 KB	21,244	3,789
/training/login/index.php	25,018	13.63 KB	1,506	618
/training/login/signup.php	24,641	30.75 KB	544	14,572
/en/user/login	20,039	9.08 KB	6,526	6,496
/fr	11,208	36.73 KB	6,562	4,512
/training/theme/image.php/sky_high/core/1448933104/req	9,391	117 Bytes	336	4,377
/en/PIMs	6,973	31.58 KB	1,193	2,619
/en/learn-skydive/get-certified	6,668	32.20 KB	1,896	1,317
/en/joincspa	5,076	25.14 KB	1,864	1,967
/en/canpara	4,988	24.83 KB	2,977	2,745
/en/historical-issues	4,445	24.48 KB	48	2,299
/training/theme/yui_combo.php	4,444	9.45 KB	34	63
/en/learn-skydive	3,697	23.77 KB	237	281
/en/Node/219	3,420	23.60 KB	31	34

/en/learn-skydive/get-certified/solo-certificate	3,355	29.47 KB	1,270	1,408
/fr/MIPs	3,293	34.03 KB	490	1,055
/en/ratings	3,103	23.28 KB	228	241
/en/staff-directory	3,080	25.45 KB	287	1,436
/en/cop	3,064	28.49 KB	511	926
/en/ratings/ratings-currency-and-revalidation	2,829	30.11 KB	705	898
/wisc2017/	2,792	4.45 KB	1,714	1,125
/en/member-directory-0	2,701	24.45 KB	110	222
/en/learn-skydive/progression	2,618	26.15 KB	125	319
/en/safety/bsr	2,525	28.19 KB	869	997
Others	195,309	94.63 KB	22,195	31,265

	Operating Systems (Top 10) - Full list/Versions - Unknown				
	Operating Systems	Pages	Percent	Hits	Percent
1	Windows	262,082	55.9 %	1,048,113	50.4 %
2.	Java	59,618	12.7 %	62,836	3 %
4	Macintosh	47,989	10.2 %	238,914	11.4 %
Δ	Linux	46,327	9.8 %	278,044	13.3 %
i0S	iOS	29,308	6.2 %	338,075	16.2 %
?	Unknown	21,850	4.6 %	104,744	5 %
U	Unknown Unix system	1,364	0.2 %	7,120	0.3 %
12	BlackBerry	47	0 %	80	0 %
	BSD	33	0 %	167	0 %
0	OS/2	33	0 %	573	0 %
	Others	32	0 %	263	0 %

	Browsers (Top 10) - Full list/Versions - Unknown					
	Browsers	Grabber	Pages	Percent	Hits	Percent
Ø	Google Chrome	No	169,744	36.2 %	899,674	43.2 %
3	Firefox	No	93,033	19.8 %	255,715	12.3 %
?	Unknown	?	76,194	16.2 %	91,678	4.4 %
6	MS Internet Explorer	No	62,019	13.2 %	257,627	12.3 %
6	Safari	No	44,182	9.4 %	421,136	20.2 %
Ð	Opera	No	10,614	2.2 %	18,611	0.8 %
•	Mozilla	No	6,450	1.3 %	87,319	4.2 %
	Android browser (PDA/Phone browser)	No	3,296	0.7 %	7,313	0.3 %
17	IPhone (PDA/Phone browser)	No	2,484	0.5 %	36,560	1.7 %
	Netscape					

N	No	391	0 %	1,314	0 %
Others		277	0 %	1983	0 %

Connect to site		Pages	Percent	Hits	Percent
Origin Direct address / Bookmark / Link in email		193,911	75.2 %	435,649	76.7 %
Links from an Internet Search Engine - Full list					
- Google	28,072 / 48,065	30,654	11.9 %	57,663	10.1 %
- Microsoft Bing	1,001 / 1,775				
- Yandex	588 / 656				
- Microsoft Windows Live	337 / 6,341				
- Yahoo!	300 / 357				
- Baidu	125 / 126				
 DuckDuckGo (Does not provide search keyphrases, using found page 1 	•				
- Google (Images)	36 / 58				
- Unknown search engines	24 / 90				
- Ecosia Search	23 / 26				
- Alexa	16 / 16				
- Search-results	5 / 5				
- Dogpile	3 / 3				
- Ask	3 / 4				
- Find1Friend	2 / 2				
- ix quick	1 / 1				
- Go.com	1 / 3				
- Seznam	1 / 2				
- SoGou	1 / 1				
- AT&T search (powered by Google)	1 / 1				
- Rambler	1 / 2				
- Microsoft MSN Search	0 / 2				
Links from an external page (other web sites except search ϵ	engines) - Full list	32,195	12.5 %	73,171	12.8 %
- http://cspa-acps.org/en/user/login	3,759 3,759	·			
- http://m.facebook.com	1,867 2,003				
- http://aff-vycvik.cz	354 354				
- http://www.cspa-acps.org	295 338				
- http://198.1.117.104:80	270 270				
- https://www.facebook.com	270 325				
- http://www.cspa-acps.org/en/member-directory-0	269 3,696				
- http://www.wisc2017.com/schedule-and-documents	244 244				
- http://staging.cca.com	238 238				
- http://skydiving-encyclopedia.com	187 187				
- http://www.cspa-acps.org/en/staff-directory	166 5,892				
- http://www.cspa-acps.org/en/learn-skydive/get-certified	126 205				

- http://cspa-acps.org	119	121				
- http://burger-imperia.com	116	116				
- http://www.cspa-acps.org/en	105	1,827				
- https://l.facebook.com	93	132				
- http://www.skydivetoronto.com/your-first-skydive/pre-skydive-inf	80	80				
- http://cspa-acps.org/en	79	977				
- http://www.cspa-acps.org/en/dropzones	76	290				
- http://www.cspa-acps.org/en/learn-skydive/endorsements/solo-chec	72	2,020				
- http://www.cspa-acps.org/en/node/195	64	1,576				
- http://profeservice.ru/index.php	64	64				
- http://www.cspa-acps.org/en/learn-skydive/endorsements	63	147				
- http://www.cspa-acps.org/en/node/199	62	928				
- http://aviav.ru.com	60	60				
- Others	23,097	47,322				
Unknown Origin			779	0.3 %	819	0.1 %

Search Keyphrases (Top 10) Full list			
351 different keyphrases	Search	Percent	
cspa	112	16.9 %	
acps	26	3.9 %	
canadiansportparachutingassociation	20	3 %	
canadian sport parachuting association	19	2.8 %	
www.cspa.ca	10	1.5 %	
www	10	1.5 %	
acps parachute	7	1 %	
amazon	7	1 %	
cspa membership	6	0.9 %	
cspa.ca	6	0.9 %	
Other phrases	436	66.1 %	

Search Keywords (Top 25) Full list				
538 different keywords	Search	Percent		
cspa	200	11.4 %		
parachute	61	3.4 %		
canadian	56	3.2 %		
skydiving	50	2.8 %		
canada	49	2.8 %		
acps	47	2.6 %		
sport	45	2.5 %		
association	44	2.5 %		
parachuting	39	2.2 %		
skydive	27	1.5 %		
de	22	1.2 %		
canadiansportparachutingassociation	20	1.1 %		
a	20	1.1 %		
of	17	0.9 %		
safety	14	0.8 %		
license	13	0.7 %		
сор	13	0.7 %		
solo	12	0.6 %		
in	12	0.6 %		
the	11	0.6 %		
www	11	0.6 %		
membership	11	0.6 %		

for	11	0.6 %
parachutisme	11	0.6 %
www.cspa.ca	10	0.5 %
Other words	921	52.7 %

Miscellaneous		
Miscellaneous		
Successful hits on favicon.ico	43,193 / 76,828 Visitors	56.2 %
Javascript disabled	-	
Browsers with Java support	-	
Browsers with Macromedia Director Support	-	
Browsers with Flash Support	-	
Browsers with Real audio playing support	-	
Browsers with Quicktime audio playing support	-	
Browsers with Windows Media audio playing support	-	
Browsers with PDF support	-	

	HTTP Status codes			
	HTTP Status codes*	Hits	Percent	Bandwidth
404	Document Not Found (hits on favicon excluded)	267,315	46.5 %	4.09 GB
301	Moved permanently (redirect)	259,907	45.2 %	114.24 KB
302	Moved temporarily (redirect)	22,265	3.8 %	0
403	Forbidden	12,333	2.1 %	238.31 MB
303	See other document	6,970	1.2 %	3.01 MB
206	Partial Content	5,129	0.8 %	831.01 MB
500	Internal server Error	239	0 %	776.43 KB
400	Bad Request	202	0 %	40.00 KB
501	Not implemented	4	0 %	143.12 KB
408	Request Timeout	1	0 %	0
407	Proxy authentication required	1	0 %	13.87 KB

^{*} Codes shown here gave hits or traffic "not viewed" by visitors, so they are not included in other charts.

Advanced Web Statistics 7.4 (build 20140726) - Created by awstats (plugins: geoipfree)